## Banner General Navigating Banner Quick Reference Guide

#### Education Services

## 1) Application Navigator

Application Navigator is the single utility used to navigate between the Banner pages and the Oracle forms environment.

### 2) Basic Navigation

You can view the person that is logged in, Sign Out link and Help files. The Help file icon is only active when a page is opened.

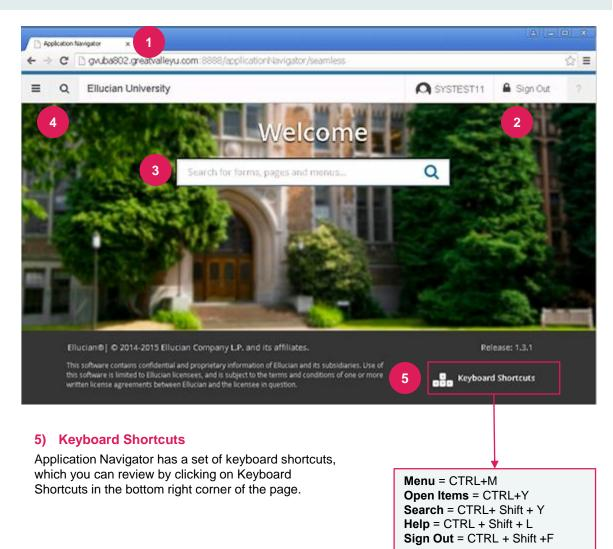
### 3) Search field

Search field on main page that allows you to type a Banner descriptive or enter a seven acronym to open a page.

### 4) Menu and Search icon

The Menu and Search icons opens a dropdown sliding menu.

- Menu icon allows a user to view Banner Module categories and sub-categories.to select and open a page.
- Search icon allows user to enter the seven character acronym or description name for a page.



## TABLE OF CONTENTS

2 Navigating Open Page



Searching Data in a Key Block Filtering Data Open Page

ellucian

Education

Sarvicas

₩

## **Banner General** Navigating Banner Quick Reference Guide

### Navigating an Open Page

#### 1) Recently Opened icon

Allows you to access all pages opened during a session. The number indicates the number of pages opened in a session.

#### 2) Page Header

The page header identifies the open page name and contains icons for the basic navigation.

#### 3) Related and Tools icons

- Related menu displays a list of pages that can be accessed from this page.
- Tools menu includes refresh, export, print, clear record, clear data, item properties, display ID image, and other options controlled by the page.

#### 4) Main Key Block

The first block on most pages contains key information.

#### 5) Open/Close Sections

Pages are divided into sections that contain additional details for the key information.

• Click the down or up arrow to open and close a section.

ce Guide										3	ervic	es –
= Q <b>5</b>	1 ian University	/					P	SYSTES	T11	🔒 Sign	Out	?
K Identification	PPAIDEN 9.0 (GVUDB)		2			ADD	•	RETRIEVE	2	RELATED	*	TOOLS
710000023 Dr. G	erald James LNPrefix Goodh	art, test									3	er
Current Identification	Alternate Identification	Address T	elephone	Biographical	E-mail	Em	ergeno	cy Contact	Additio	onal Identifica	tion	-
CURRENT IDENTIFICATIO	1				🖬 Inser	t 🗖 D	elete	Copy 1	Mo Mo	re Information	1 9	Filter
									_			
ID Name Type	710000023 AAMC Amcas Name			4 SSN	/SIN/TIN	12345	6789					

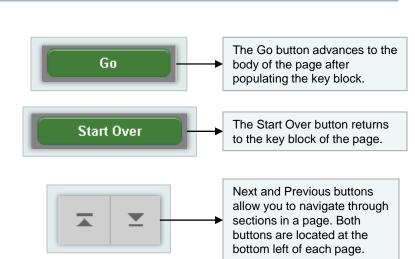
🝷 CURRENT IDENTIFICATION 📑 Insert 🚍 Delete 🦿 Copy | 🖹 More Information | 🌪 Filter

#### 6) Sections icons

5

Each section has the following icons for that section:

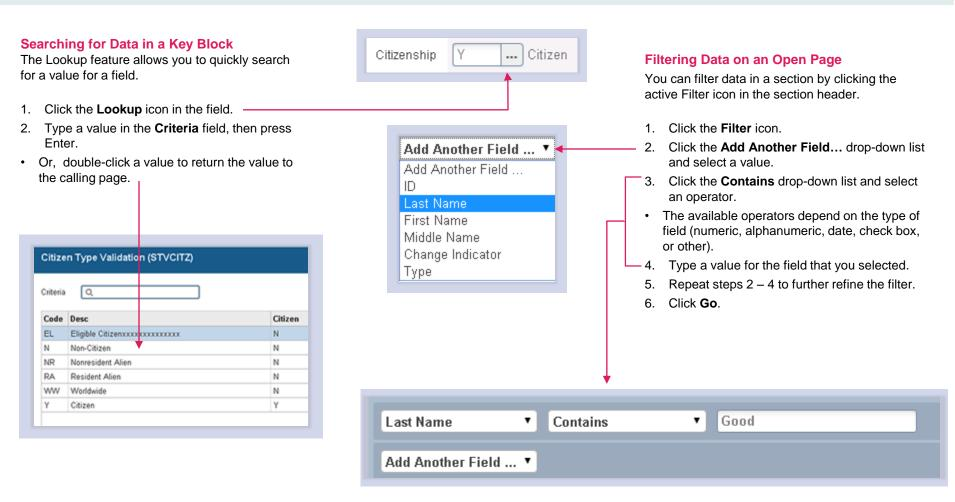
- Insert records
- Delete records
- Copy records
- Filter records
- More Information icon displays if supplemental data can be entered for the record. Refer to Supplemental Data Engine for more details.
- Filter records



6

## **Banner General** Navigating Banner Quick Reference Guide





### Quick Reference Guide

Education

Services

Ħ

# **Banner General** Navigating Banner Quick Reference Guide

Function	Key stroke
Next field/Item	Tab
Previous field/Item	Shift - Tab
Up	Up arrow
Down	Down arrow
Previous page up	Page up
Next page down	Page down
First page	CTRL + Home
Last page	Ctrl + End
Page tab 1, page tab 2	Ctrl + Shift +1, Ctrl + Shift +2,
Edit	Ctrl + E
Choose/Submit/ Action	Return/Enter
List of values	F9
Cancel page, Exit, Close current page, Cancel search or query	Ctrl + Q

Function	Key stroke
Save	F10
Clear One Record	Shift + F4
Delete Record	Shift + F6
Duplicate Selected Record	F4
Insert/Create Record	F6
Clear All in Section	Shift + F5
Open Menu Directly	Ctrl + M
Next Section	Alt + Page down
Previous	Section Alt + Page up
Duplicate Item	F3
Clear Page/Start over	F5
Search/Open Filter Query	F7
Execute Filter Query	F8

Function	Key stroke
Export	Shift + F1
Print	Ctrl + P
Refresh/Rollback	F5
Change MEP Context	Alt + Shift + C
Open Related Menu	Alt + Shift + R
Open Tools Menu	Alt + Shift + T
More Information	Ctrl + Shift + U
Application Navigator Display Open items	Ctrl + Y
Application Navigator Search	Ctrl + Shift + Y
Application Navigator Help	Ctrl + Shift + L
Application Navigator Sign Out	Ctrl + Shift + F
Сору	Ctrl + C
Cut	Ctrl + X

# **Banner General** Navigating Banner Quick Reference Guide

Education	-
Services	

Function	Key stroke
Paste	Ctrl + V
Undo	Ctrl + Z
Redo	Ctrl + Shift + Z
Cancel action	Esc
Select on a Called page	Alt + S
Retrieve BDM Documents	Alt + R
Add BDM Documents	Alt + A
Submit Workflow	Alt + W
Release Workflow	Alt + Q